# HCMN-R2103.28.42.220623

# **Release Notes**

Zhejiang Uniview Technologies Co., Ltd

# HCMN-R2103.28.42.220623 Release Notes

**Keywords:** Version information, version upgrade

Abstract: This document provides detailed version information and upgrade procedure for

HCMN-R2103.28.42.220623.

#### Acronym:

Acronym	Full Name
IPC	IP Camra

# Content

1 Version Information	3
1.1 Version Number ·····	3
1.2 Release History ·····	3
1.3 Version Mapping Table·····	3
2 Feature Change Description ·····	4
3 Version Upgrade Description ·····	14
4 Version Upgrade Procedure ·····	14
4.1 Upgrade Overview·····	14
4.1.1 Version Upgrade Environment·····	14
4.1.2 Version Upgrade Modes·····	15
4.2 Upgrade Procedure ·····	15
4.2.1 Upgrade Through the Web ·····	15
5 Version Upgrade Disclaimer ······	16

### 1 Version Information

### 1.1 Version Number

HCMN-R2103.28.42.220623

### 1.2 Release History

Table 1 Released versions

Version No.	Basic Version No.	Released On	Remarks
HCMN-R2103.28.42.220623	HCMN-R2103.28.41.220415	2022-07-18	Improved relese

### 1.3 Version Mapping Table

Table 2 Version mapping table

Product Mapping Item	Version No. (For External)
NVR	B1217.3.32.200824

Table 3 Product models and corresponding versions

Product Series	IPC Series
Series	IPC6252SR,IPC6253SR, IPC252ERA, IPC6252SFW, IPC6222ER, IPC6222EI, IPC6252SL, IPC6852SR
	IPC6252SR Series: IPC6252SR-X22U、IPC6252SR-X22UG、IPC6252SR-X33U
	IPC6253SR Series: IPC6253SR-X33
	IPC6252SFW Series: IPC6252SFW-X22U
	IPC252ERA Series: IPC252ERA-X22DUG、IPC252ERA-X22DUP
Models	IPC6222ER Series: IPC6222ER-X20P-B \ IPC6222ER-X20-B \ IPC6222ER-X30P-B
	IPC6222ER-X30-B、IPC6222E-X33UP
	IPC6222EI Series: IPC6222EI-X33UP
	IPC6252SL series: IPC6252SL-X33UP
	IPC6852SR series: IPC6852SR-X44U、IPC6852SR-X38UG
Target file name	HCMN-R2103.28.42.220623.zip

# 2 Feature Change Description

P42D1911 (HCMN-R2103.28.42.220623):

None.

P40D1911 (HCMN-R2103.28.41.220415):

None.

P38D1911 (HCMN-R2103.28.38.211122):

None.

#### P36D1911:

Item	Feature	Description
Newly added features	Changed NTP update interval range	The maximum update interval for the NTP server has been changed from 3600s to one day
	Added image collection mode	Image collection mode now supports 2Mp@60fps (IPC6222ER series dome cameras)
Improved features	None	None
Deleted features	None	None

P30D1911:

Item	Feature	Description
Newly		
added	None	None
features		
Improved	Video frame	Overseas IDC6222ED series demo sameras support 2MD@60fps
features	rate	Overseas IPC6222ER series dome cameras support 2MP@60fps
Deleted	None	None
features	None	None

#### P11D1911:

Item	Feature	Description	
	ANR of	Camera on-board TF card supports ANR of structured info.	
Nissala	structured info	current of board it card supports Aire of structured line.	
Newly added	RS485 Warm	Support warm light control through RS485.	
	light control	Support warm light control through NS403.	
features	HTTPS	Device HTTPS stream conforms to ONVIF.	
	IPv6	Device IPv6 stream conforms to ONVIF.	
	Scramble	Both sub stream and third stream support video scrambling, so that	
Improved	Scramble	all the triple streams support scrambling in H264/H265 mode.	
features	Version naming	Device version naming rules includes time information. Example:	
	rules	QIPC-B1203.11.10.200402.	
Deleted	Intelligent chain	Remove intelligent chain calculation function from new industry	
features	calculation	products (and later products).	

### P22D1907:

Item	Feature	Description
Newly added features	Sync with cloud server time	Support syncing camera time with cloud server.
	GA/T1400 protocol	<ol> <li>Add a platform communication type: GA/T1400(DFWL).</li> <li>Server ID will be required when GA/T1400(DFWL) is selected.</li> <li>The camera gets online on the VM after the parameters are configured.</li> </ol>
	Longitude and latitude	<ol> <li>Add longitude and latitude settings in System &gt; Device Info; add Device Latitude and Longitude Coordinates on OSD configurations page.</li> <li>For GPS-supported cameras, the coordinates on Device Info page can be configured on the condition that Sensing Data Source is set to Manual.</li> </ol>
	Language options	Provides multiple language options on the login page.
	Box camera lens	Support zoom and focus by motorized zoom lens control of P-ZOOM, P-FOCUS and P-IRIS.
Improved features	Intelligent server port	Intelligent server port range: 1-65535.
	Server port	Server port range changes from 80-65535 to 1-65535.
Deleted features	None	None

P12D1907:

	ltem	Feature	Description
	Newly added features	Strong password login	IP camera requires a strong password  1. After default password is entered at first login, a pop-up window leads the user to change the password, and only accepts a strong password.  2. Requires the user to change password if a weak or medium password is used to login.  3. A strong password is required when changing password.  4. Friendly password mode is removed.  5. A strong password shall include at least nine characters comprising all three types: digits, letters, and special characters.  Both uppercase and lowercase letters are supported. 6. The default password changes to 123456 (admin was supported previously).
		Alarm cleared	IP camera supports intrusion detection cleared and scene change alarm cleared Intrusion detection cleared: a red box shows after an object enters the area, and the box changes into green after the object leaves, and the camera reports alarm cleared. Scene change detection: after scene change is detected, the camera reports alarm cleared in 3 to 4 seconds.
		BNC video OSD	Support OSD on BNC video. OSD info displays on the Web interface live view and BNC video simultaneously.
		Storage Policy page improved	Improved Storage Policy page: Off changes to Alarm Recording Only Manual Storage changes to Manual and Alarm Recording Planned Storage changes to Scheduled and Alarm Recording
	Improved features	Alarm configuration page improved	Alarm configuration page of both Smart and normal alarms improved Separate Rule Settings, Trigger Actions and Plan settings in the configuration page.
		Post-Record time	The minimum Post-Record time changes to 5s.  The minimum Post-Record time changes from 30s to 5s, and the maximum remains 1800s.
		Main stream	The main stream resolution can be changed independently Previously, to change the resolution of main stream, the user should change the Capture Mode. Currently the resolution can
www.ui	niview.com	resolution	be changed in the Resolution drop down list. When connecting to a third-party platform, the resolution can also be changed on the platform.
-	Deleted	None	None

P31D1904:

None.

#### P10D1904:

ltem	Feature	Description	
	PPPoE	Display the obtained IP address in PPPoE mode.	
	SD Card	Support image storage to SD card:	
		1、By default, 20% of the SD card capacity is allocated for image storage.	
		2. Support the storage of scheduled snapshots and snapshots taken at	
		set interval.	
		3. Support the storage of alarm triggered snapshots.	
		4、In Photo page, snapshots and smart snapshots are displayed in	
		different directories.	
	Port	Add manual port mapping	
Newly	mapping	1. Mapping mode includes UPnP and Manual.	
added		2. The UPnP mapping mode includes Auto and Manual. The port cannot	
features		be configured in Auto UPnP mapping mode.	
		3. If the mapping mode is Manual, only port configurations are	
		displayed.	
		4. If port mapping is disabled, all configurations will be hidden.	
	Functions	1. Support H.265 video and G.711U audio without plugin.	
	without	2. Display the status such as server status, SD card status, and port	
	plugin	mapping status when the camera is operated on another web client.	
	NAS	Support NAS storage:	
		1. NAS and SD card are available as the storage medium.	
		2. After configuring NAS server, the configurations must be saved	
I manage and	Din a	before the server can be used.	
Improved features	Running time	Support clearing the accumulated running time of the camera on NVR.	
100.00	ume		
Deleted	None	None	
features			

### P30D1812:

ltem	Feature	Description
Newly added features	None	None
Improved features	Log	Includes IR cut switch count in logs to facilitate judgment on its service life.
Deleted features	None	None

#### P10D1812:

Item	Feature	Description
	Illegal login lock	Add illegal login lock on the Web interface. When enabled, the account will be locked after 5 consecutive wrong passwords.
NIles	NTP server port	NTP server port configurable.
Newly added features	Add trigger action for intelligent functions	Add SD card storage in alarm trigger actions.
	SDDP	Add <b>SDDP</b> and <b>Identify</b> settings in <b>Demo</b> page.
	Refresh <b>Storage</b> page	<b>Storage</b> page refreshes after the storage medium is formatted.
Improved	Intelligent snapshot	The resolution of intelligent functions triggered snapshots
features		can be configured.
Deleted features	None	None

#### P30D1809:

ltem	Feature	Description
Newly added	Dewarping	Add dewarping function
features		1 3
Improved	None	None
features	None	Notice
Deleted	Nana	None
features	None	None

P20D1809:

None.

#### P10D1809:

ltem	Feature	Description
	Alarm report to EZVMS over WAN	Alarm report to EZVMS over the WAN.
No. de adala d	Old password required when changing password	Old password is required when changing user password.
Newly added features	SSL certificate signature algorithm change	The signature algorithm for SSL certificate changes from SHA-1 to SHA-2.
	QoS	Support QoS.
	Open source software licenses	Add open source software licenses on the Basic Info page of Web interface.
Improved features	Record IP and port of operation source in logs	When configuring or managing IPC on platform, NVR or IPC Web interface, the IP address and port number of the operation source will be recorded in IPC logs.
Deleted features	None	None

P30D1806:

None.

#### P20D1806:

Item	Feature	Description
Newly added features	Privacy policy	Show privacy policy at user's first login.
Improved features	None	None
Deleted features	None	None

#### P10D1806:

ltem	Feature	Description
Newly added features	Onvif Profile T	Profile T supported.
	Add device by scanning without cloud account	With a strong device password, Quick Add allows you to add device by scanning QR code without a cloud account.
Improved features	Improved people counting&face detection configuration	<ol> <li>In people counting configuration, the improved interface allows you to set the max. /min. object size by drawing.</li> <li>Inface detection configuration,the improved interface allows you to set themin. pupillary distance by drawing.</li> </ol>
Deleted features	None	None

P01D1806:

Item	Feature	Description
	Add One-Click	For camera modules, add One-Click Focus (Locked) in Focus
Newly added	Focus (Locked) in	Mode; when the image scene is changed to Road Highlight
features	Focus Mode	Compensation (HLC), One-Click Focus (Locked) is the default
		option.
	Four-corner frame	The face detection frame is changed from full frame to
	for face detection	four-corner frame.
Improved	Add condition of	When the capture mode is more than 30 frames per sec,
Improved features	use for U-Code	U-Code cannot be configured for main stream, sub stream
reatures		and third stream.
	More live view	Up to 35 concurrent live view windows are supported on the
	channels	same PC.
Deleted	Delete face	After enabling face detection and intelligent mark, the target
features	tracking line	is tracked by detection frame, with the tracking line deleted.

P30D1803:

None.

#### P20D1803:

Item	Feature	Description
	Live view without plugin	Play H.264 video without plug-in.
Newly added features	New port mapping type	Added the HTTPS port on the port mapping page.
	New protocol	SNMP
Improved features	SD card recording playback	Fast forward/rewind, and control progress by dragging the timeline.
Deleted features	None	None

P10D1803:

Item	Feature	Description
Newly added	New smart	Object left behind and object removed.
features	features	
	Cross line	Lower false alarm rate in cross line detections.
Improved	detection	Lower raise diaminate in cross line detections.
features	Snapshot	Snapshot resolution selectable.
	resolution	Shapshot resolution selectable.
Deleted	Duration	Deleted the Duration parameter from the Motion Detection
		page.
features	Original Image	Original Image Clarity is deleted from image parameters.
	Clarity	

#### P20D1711:

Item	Feature	Description
Newly added	Ucode	Sub and third streams support U-code.
features	Image collection	Added 720P for 2MP models, and 960P for 3MP models.
Improved	None	None
features	None	None
Deleted	None	None
features	INOTIE	Notic

#### P11D1711:

Item	Feature	Description
Newly	Operation status	1.Deleted edge storage info on the Basic Info page.
added		2.Added storage resource status info on the Storage page to
features		display different SD card status such as "No card, Normal,
		Uninitialized, Fault".
Improved	People counting	Added statistical type settings and support the counting of people
features		entered and left.
Deleted	Password	Removed the Save Password setting on the login page.
features		

# 3 Version Upgrade Description

- Version B5010D1510 supports normal upgrade.B5010D1510 and later versions cannot be downgraded to earlier versions, e.g., B5009D1509. If version downgrade is really required, contact our customer service staff.
- 2. Reversion to P10D1604 or earlier is not allowed once the firmware is upgraded to P12D1611 or later. Contact our technical support if reversion is necessary in an exceptional case.

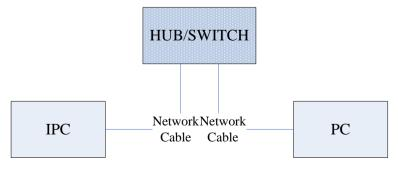
# 4 Version Upgrade Procedure

### 4.1 Upgrade Overview

#### 4.1.1 Version Upgrade Environment

1. Network Architecture for Upgrade

Figure 1 Network architecture



As shown in this figure, the version files are stored on the PC that is connected to the IPCs through the network.

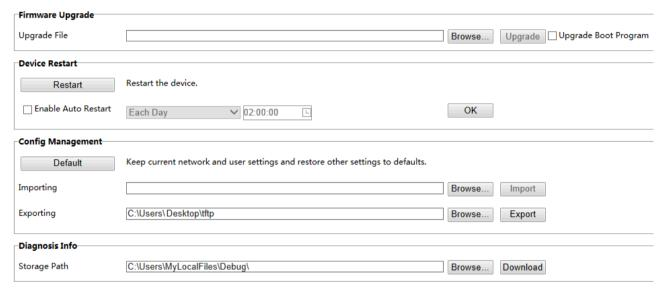
#### 4.1.2 Version Upgrade Modes

You can upgrade through the Web.

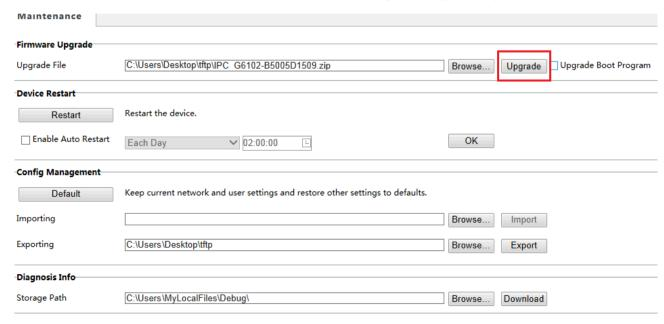
### 4.2 Upgrade Procedure

#### 4.2.1 Upgrade Through the Web

- (1) Log in to the Web interface as **admin** (default password:123456).
- (2) Click **System > Maintenance**. The **Maintenance** page is displayed.



- (3) Click **Browse** in the **Firmware Upgrade** area. In the **Select** dialog box that appears, select the upgrade file package, for example, IPC\_HCMN2103-XXXXX.zip, and then click **Open**.
- (4) Click **Upgrade**. You cannot operate on other pages during the upgrade process.



(5) Wait till the upgrade is completed. A message appears to indicate successful upgrade and prompt you to log in again after the device restarts.

### 5 Version Upgrade Disclaimer

- 1. By setting or installing this program in any way you agree to all of the following terms and conditions. Your downloading or using the program means you acknowledge your full understanding and acceptance of the following terms and conditions. If you do not agree to any of the following terms, you shall not use the program and you must cease installing and delete the program immediately.
- 2. The upgrade program is only applicable to the intended regions and product models. Before upgrade or update, please read the release notes carefully to make sure the program is applicable to your region and product model. You will be fully liable and responsible for all the consequences of device abnormality and related maintenance costs caused by your improper operations.
- 3. Uniview owns or is legally authorized to own all rights and IPRs (Intellectual Property Rights) of the program and the supplied release notes.
- 4. Software upgrades are for the optimization of product functions and do not mean there is defect.
- 5. You must strictly follow instructions in the release notes during the upgrade process, otherwise you are responsible for the possible consequences and related maintenance costs.
- 6. You shall not engage in any of the following activities, otherwise you would be liable for infringement and responsible for any adverse consequences arising therefrom.
- 6.1 Copy the program (exclude the reasonable and necessary copies for internal backups);
- 6.2 Exclude this statement when using the program or transfer the program to any third party;
- 6.3 Modify the program or its derivatives;
- 6.4 Reverse engineer, decompile or disassemble this program.
- 7. The program is only intended for authorized users. Its architecture, organization and source code are valuable trade secrets and confidential information owned by Uniview and its authorized parties. You agree not to provide or disclose any confidential information contained in or derived from the software to any third party. No part of this document may be excerpted, reproduced, or distributed in any form by any entity or individual without written consent from our company.