# IPC\_HCMN2105-B0009P30D1711 Release Notes

Zhejiang Uniview Technologies Co., Ltd

# IPC\_HCMN2105-B0009P30D1711 Release Notes

**Keywords:** Version information, version upgrade

**Abstract:** This document provides detailed version information and upgrade procedure for IPC\_HCMN2105-B0009P30D1711.

#### Acronym:

Acronym	Full Name
IPC	IP Camra

## Content

1.1 Version Number 3 1.2 Release History 3 1.3 Version Mapping Table 3 2 Feature Change Description 4 3 Version Upgrade Description 4 4 Version Upgrade Procedure 5 4.1 Upgrade Overview 5 4.1.1 Version Upgrade Environment 5 4.1.2 Version Upgrade Modes 5 4.2 Upgrade Procedure 5 4.2.1 Upgrade Through the Web 5	1 Version Information	. 3
1.2 Release History 3 1.3 Version Mapping Table 3 2 Feature Change Description 4 3 Version Upgrade Description 4 4 Version Upgrade Procedure 5 4.1 Upgrade Overview 5 4.1.1 Version Upgrade Environment 5 4.1.2 Version Upgrade Modes 5 4.2 Upgrade Procedure 5		
1.3 Version Mapping Table 3  2 Feature Change Description 4  3 Version Upgrade Description 5  4.1 Upgrade Overview 5  4.1.1 Version Upgrade Environment 5  4.1.2 Version Upgrade Modes 5  4.2 Upgrade Procedure 5  4.2 Upgrade Procedure 5  5	1.1 Version Number ······	3
2 Feature Change Description	1.2 Release History ·····	3
3 Version Upgrade Description	1.3 Version Mapping Table······	3
3 Version Upgrade Description	2 Feature Change Description	. 4
4 Version Upgrade Procedure		
4.1 Upgrade Overview		
4.1.1 Version Upgrade Environment	· ·	
4.1.2 Version Upgrade Modes	• •	
4.2 Upgrade Procedure ·····5	4.1.1 Version Upgrade Environment······	5
	4.1.2 Version Upgrade Modes·····	5
	4.2 Upgrade Procedure ······	5

## 1 Version Information

### 1.1 Version Number

IPC\_HCMN2105-B0009P30D1711

## 1.2 Release History

Table 1 Released versions

Version No.	Basic Version No.	Released On	Remarks
IPC_HCMN2105-B0009P30D1711	IPC_HCMN2105-B0009P20D1711	2018-5-14	Improved relese

## 1.3 Version Mapping Table

Table 2 Version mapping table

Product Mapping Item	Version No. (For External)	
NVR	B3123	

#### Table 3 Product models and corresponding versions

Product Series	IPC Series
Series	IPC6258SR,IPC6858SR,IPC268ER9,IPC3238ER3,IPC568E
Models	IPC6258SR series: IPC6258SR-X22P
	IPC6858SR series: IPC6858SR-X22
	IPC3238ER3 series: IPC3238ER3-DVZ
	IPC568E series: IPC568E-G
	IPC268ER9 series: IPC268ER9-DZ
Target file name	IPC_HCMN2105-B0009P30D1711.zip

# 2 Feature Change Description

#### P30D1711:

Solve the known problems.

#### P20D1711:

Item	Feature	Description
Newly added	Ucode	Sub and third streams support U-code.
features	Image collection	Added 720P for 2MP models, and 960P for 3MP models.
Improved features	None	None
Deleted features	None	None

#### P11D1711:

Item	Feature	Description
	Operation status	1.Deleted edge storage info on the Basic Info page.
Newly		2.Added storage resource status info on the Storage page to display
added		different SD card status such as "No card, Normal, Uninitialized, Fault".
features	VCA-alarm	detection alarm can trigger the sending of an email with three
	triggered action	snapshots to a specified email address.(except dome and camera
		module)
Improved	People counting	Added statistical type settings and support the counting of people
features		entered and left.
Deleted	Password	Removed the Save Password setting on the login page.
features		

# 3 Version Upgrade Description

Reversion to P10D1604 or earlier is not allowed once the firmware is upgraded to P12D1611 or later. Contact our technical support if reversion is necessary in an exceptional case.

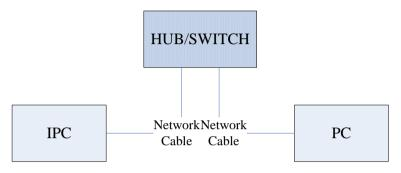
## 4 Version Upgrade Procedure

## 4.1 Upgrade Overview

#### 4.1.1 Version Upgrade Environment

#### 1. Network Architecture for Upgrade

Figure 1 Network architecture



As shown in this figure, the version files are stored on the PC that is connected to the IPCs through the network.

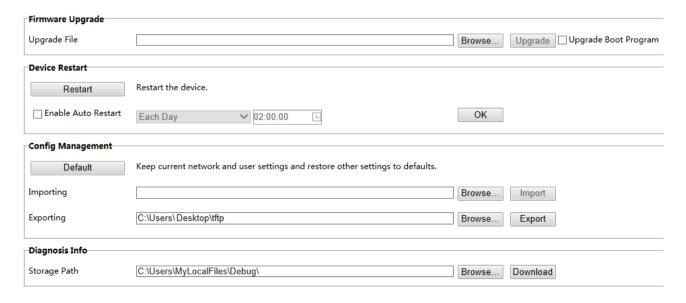
#### 4.1.2 Version Upgrade Modes

You can upgrade through the Web.

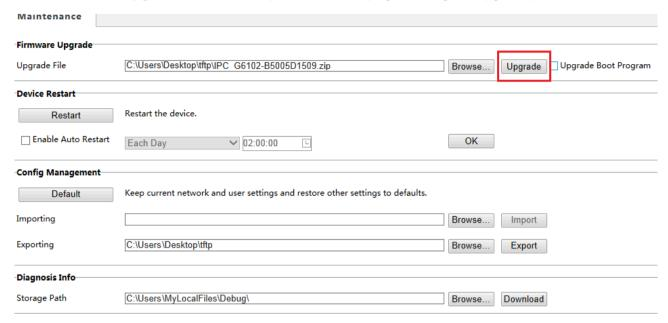
## 4.2 Upgrade Procedure

#### 4.2.1 Upgrade Through the Web

- (1) Log in to the Web interface as **admin** (default password:123456).
- (2) Click **System > Maintenance**. The **Maintenance** page is displayed.



- (3) Click **Browse** in the **Firmware Upgrade** area. In the **Select** dialog box that appears, select the upgrade file package, for example, IPC\_HCMN2105-XXXXX.zip, and then click **Open**.
- (4) Click **Upgrade**. You cannot operate on other pages during the upgrade process.



(5) Wait till the upgrade is completed. A message appears to indicate successful upgrade and prompt you to log in again after the device restarts.